



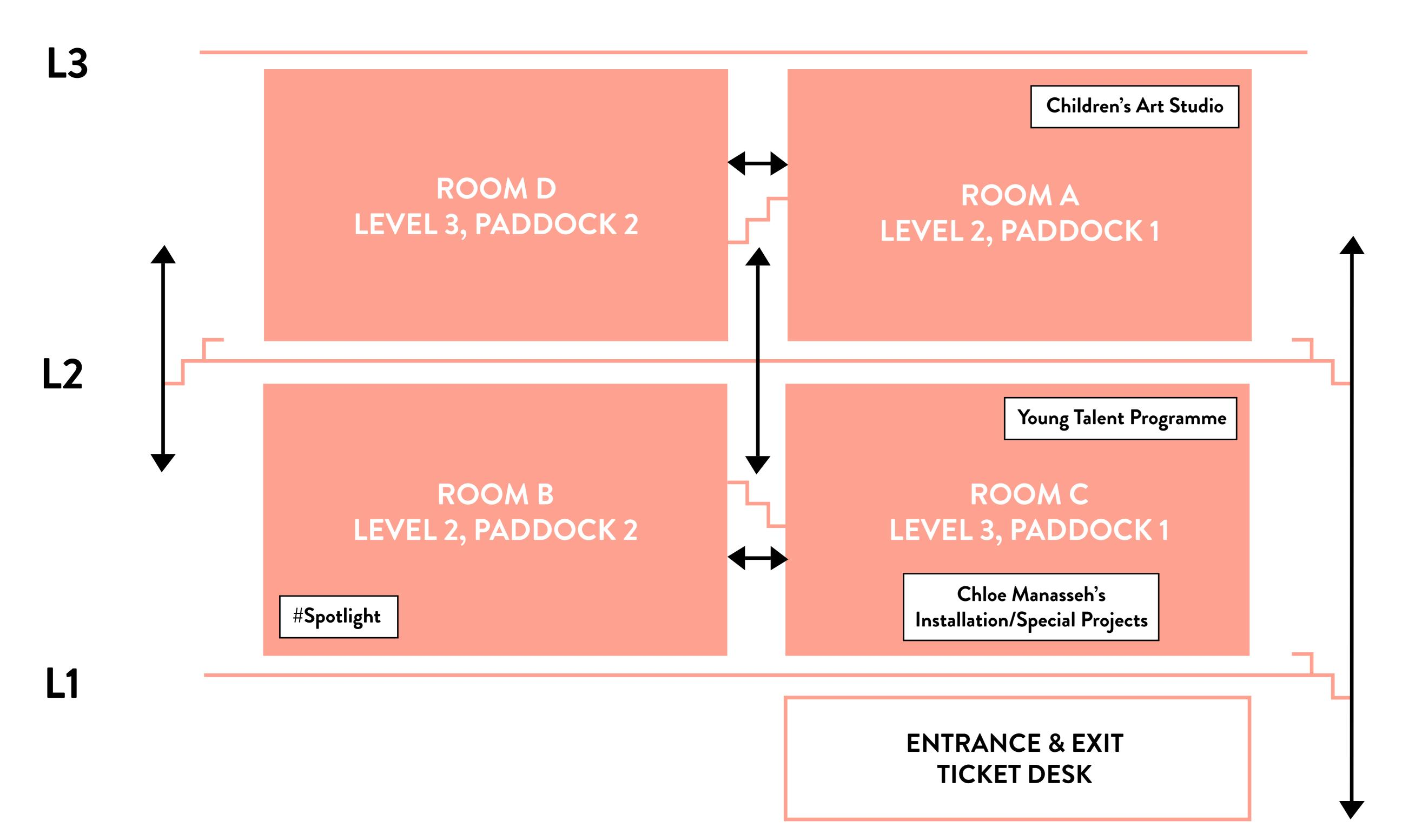



THE SASSY MAMA ART HUNT MAP

INSTRUCTIONS

- 1. Mamas please print this Sassy Mama Art Hunt Map and take it with you to the Affordable Art Fair with your kids.
- 2. Get your kids to find all 6 pieces of art that are dotted all around the fair. Read the clues to help your kids.
- 3. Write down the name of the artist when you find it!
- 4. Once you have found ALL 6 pieces and named the artists, take your Sassy Mama Art Map and hand it into Art Wonderland at the Children's Art Studio, located on level 3 (paddock 1) to claim a prize and also enter our Giveaway.

Have fun kiddos!





Spotlight Section, Room B, Level 2
I have bright colours on me


I have bright colours on me
I have a very long trunk
But I'm too big to be your pet

What is the name of the artist?

Special Projects, Room A, Level 2

You can catch me with a rod, hook and bait But I can't survive if I am out of the water





Spotlight Section, Room B, Level 2


I have to be broken before you can fry me I am yellow and often eaten for breakfast

What is the name of the artist?



You put me in your mouth, chew me and blow something out of me

What is the name of the artist?





Young Talent Programme, Room A, Level 2

I visit the dentist to make myself white and strong!

What is the name of the artist?



What is the name of the artist?

